# How to Log in to SIMS Options online

1. Access your School pupils Google email account - either at school as usual, or from home by clicking on the following link: <u>https://mail.google.com/mail</u>

	Google
	Sign in
	to continue to Gmail
Forgot em	
Not your co Learn mor	omputer? Use Guest mode to sign in privately. e
	Next

If accessing remotely from home, please ensure you have logged into Google Chrome using your school login, e.g. <u>studentX@elearning.wansteadhigh.co.uk</u> enter your password then click 'Sign In'.

You will then be granted access to your school email account.

Please keep your email browser open while logging in to SIMS Options online.



## 2. Accept the Invitation

You will receive an email to your school email address from <u>noreply@sims.co.uk</u>.

	ogle Chrom	e isn't your defa	ult browser	Set as default			
	M	Gmail		Q Search in mail	王告	0 🕸 🖩	> 🖪
Compose					0 @ 8 D :	1-50 of 84	n < >
				🗹 🚖 noreply (no subject) - Hi Alexandru, Simply accept this invitation		and register within 90 days. Accept	
et .	□ Inbox ☆ Starred	831	🗌 🚖 M Ayer (Classroom)	New announcement: "Good afternoon, Year 9s! I will be" - Hi Al	exandrouL,M Ayer poste	Mar 9	
			🗌 🚖 N Redondo (Classroo.	Due tomorrow: "Spanish homework- answer in your book the qu	estions below - due on	Mar 8	
	-	() Snoozed		🗌 🕁 S Arfan (Classroom)	New announcement: "Careers Week: Where can Computer" - H	li Alexandrout, S Arfan no	Mar 8
	➢ Sent						
		<ul><li>Drafts</li><li>✓ More</li></ul>		N Redondo (Classroo.	New assignment: "Spanish homework- vocab test 15th March" -		Mar 8
				🗌 🚖 R Nazir (Classroom)	New assignment: "Homework - Revise for EUT on Wednesday"	- Hi AlexandrouL, R Nazi	Mar 8
	Labels	+	🗌 🚖 R Nazir (Classroom)	New material: "Wednesday 8 March PowerPoint- Farming" - Hi	AlexandrouL, R Nazir po	Mar 8	
			🗋 🚖 R Smith (Classroom)	Due tomorrow: "Homework - Revise for assessment" - Hi Alexand	drouL, Your work Homew	Mar 6	
			🗌 🚖 R Smith (Classroom)	New material: "Can we predict hazards??" - Hi AlexandrouL, R Sm	ith posted a new materia	Mar 6	
				🗌 🚖 B Kaur (Classroom)	Returned: "L3 - Cultural Impacts " - Hi AlexandrouL, B Kaur just re	turned L3 - Cultural Imp	Mar 2
			🗌 🕁 S Begum (Classroom)	Due tomorrow: "Complete Context Poster" - Hi AlexandrouL, Your	work Complete Context	Mar 2	
			🗌 🕁 S Begum (Classroom)	New assignment: "FINAL Reading Project " - Hi Alexandrout, S Be	oum posted a new assig	Mar 1	
						Section a cost and a	100000

## Click on the 'Accept Invitation' button

🗹 🚖 noreply

(no su	bject) External Inbox x						
to me •	Dsims.co.uk	Fri, Mar 10, 11:45AM (4 days ago)					
	Hi Alexandru,						
Simply accept this invitation and register within 90 days.							
	Accept Invitatio	n					
If the button above doesn't work, copy and paste the following link into your browser.							
https://registration.sims.co.uk							
Should you need to enter it, your personal invite code is <b>XTHD4RQ33X</b>							
		This invitation code will be needed for registration.					

(no subject) - Hi **Hermitian**, Simply accept this invitation and register within 90 days.

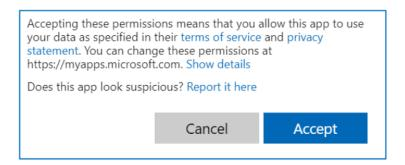


#### 3. Register your account.

Type in your school email address and copy the Invitation code from the email you have received.

Activate Your Account So that we can confirm your identity, please enter your email address and personal invitation code. Username Email address Invitation Code
enter your email address and personal invitation code. Username <i>Email address</i>
Email address
Invitation Code
Next
Alternatively you may complete the registration using an External Account.
Register with an External Account
Secured by SIMS ID ESS Hosted Services: Check Service Status

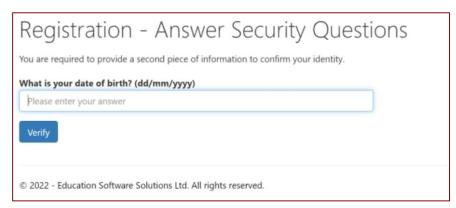
You may be asked to accept permissions. Please click on accept.



You will be prompted to create a password, please ensure you remember this and make a note of this somewhere safe.



Please answer security questions, which is to enter your date of birth e.g. 05/03/2008 Click on the 'Verify' button.



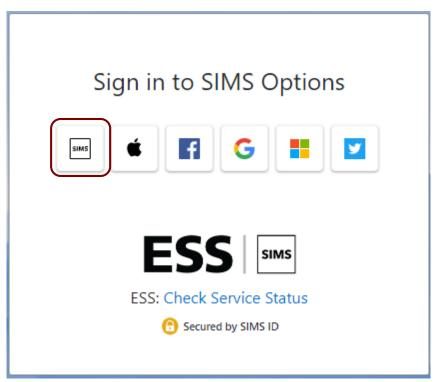
### You will now see the SIMS Options screen, ready for you to enter your subject choices



# How to Log in to SIMS Options online

Once the registration process is complete, pupils should sign into SIMS Options using the following web address:- <u>https://www.sims-options.co.uk</u>

1. Please click the **SIMS ID** icon.



2. Enter your school email as the username and password (you created when registering), then click the sign in button. You will be taken directly to the options selection



# How do pupils make their choices?

Once pupils have logged in they will be presented with a screen with subjects separated into 4 blocks (Block A, B, C and D).

Student Choices –									
Personal Details									
referred Forename	Preferred Surname			Photograph					
iender	Date of Birth								
<b>titis</b>									
iear Taught In	Registration Group		House						
9									
Idmission Number	Enrolment/Admission	Status	SEN Status						
	On Roll								
Option Block A You have chosen 0 of 1	courses and 0 of 1	reserves	s from this list						
Food GCSE 9 - 1 Full Cou	irse	Reserve	Geography GCSE 9 - 1 Full C	ourse	Reserve	History GCSE 9 - 1 Full Course	Reserve	Phys Ed GCSE 9 - 1 Full Course	Reserve
This course is also availa			This course is also available in			This course is also available in other lists.		This course is also available in other lists.	
Religion & Philosopl	hy GCSE 9 - 1 Full Course	Reserve	Triple science GCSE 9-1 Fi	ull Course	Reserve	Spanish GCSE 9 - 1 Full Course	Reserve	Sociology GCSE 9 - 1 Full Course	Reserve
			1 This course is also available in	n other lists.		1 This course is also available in Options Block D		O This course is also available in other lists.	
Support GCSE 9 - 1 Full	Course	Reserve	Textiles GCSE 9 - 1 Full Cours	ie	Reserve				
Options Block B You have chosen 0 of 1	<ul> <li>courses and 0 of 1</li> </ul>	reserves	s from this list						
Computing GCSE 9-1	Full Course	Reserve	Drama GCSE 9 - 1 Full Course		Reserve	Geography GCSE 9 - 1 Full Course	Reserve	History GCSE 9 - 1 Full Course	Reserve
This course is also availa			<ol> <li>This course is also available in</li> </ol>			This course is also available in other lists.		This course is also available in other lists.	
Media GCSE 9 - 1 Full Co	ourse	Reserve	Music GCSE 9 - 1 Full Course		Reserve	Phys Ed GCSE 9 - 1 Full Course	Reserve	Triple science GCSE 9 - 1 Full Course	Reserve
1 This course is also availa	ble in Options Block D					This course is also available in other lists.		This course is also available in other lists.	
Sociology GCSE 9 - 1 Fu	ull Course	Reserve							
1 This course is also availa	ble in other lists.	]							
Options Block C									
You have chosen 0 of 1	courses and 0 of 1	reserves	a from this list						
Art GCSE 9 - 1 Full Course	e	Reserve	Computing GCSE 9 - 1 Full C	Course	Reserve	Food GCSE 9 - 1 Full Course	Reserve	French GCSE 9 - 1 Full Course	Reserve
			This course is also available in			1 This course is also available in Option Block A		1 This course is also available in Options Block D	
Geography GCSE 9-1	Full Course	Reserve	History GCSE 9 - 1 Bull Cours		Reserve	Triple science GCSE 9 - 1 Full Course	Reserve	Sociology GCSE 9 - 1 Full Course	Reserve

Pupils need to select One Subject from each block and a maximum of 2 reserves from any of the blocks.

Click on the subject title to make a choice.	History ( This course		Full Course vailable in other lists.	Reserve	Click on the reserve button to set a reserve choice.	
/						
History GCSE 9 - 1 Full C	pursehoice	Reserve	History GCS	E 9 - 1 Full Course	Reserve	
1 This course is also availab		1 This course is also available in other lists.				



Once you have made your choices they will appear on the right hand side of the screen.



